Journal of Organometallic Chemistry 177 (1979) 153-161 © Elsevier Sequoia S A, Lausanne – Printed in The Netherlands

## HOMOGENEOUS CATALYSIS

# VII \*. THE CATALYSIS OF ISOPRENE HYDROSILYLATICN USING METAL ATOMS $\ast\ast$

A J CORNISH, M F LAPPERT \*\*\*, J J MACQUITTY = and R K MASKELL School of Molecular Sciences University of Sussex Brighton BN1 9QJ (Great Britain) (Received April 30th, 1979)

#### Summary

The catalysis of isoprene hydrosilylation using transition-metal atoms has been investigated Hydrosilylation by co-condensation of nickel, cobalt, or iron vapour at  $-196^{\circ}$ C with isoprene and triethoxysilane proceeded both regio- and stereo-selectively to afford (Z)-1-triethoxysilyl-2-methyl-2-butene Nickel, in particular, was a very active catalyst, giving quantitative yields below 0°C Other first-row transition metals did not cause hydrosilylation, either alone, or in the presence of a co-catalyst, [Et<sub>2</sub>AlCl]<sub>2</sub>

### Introduction

To date only two examples of the use of metal atoms in catalysis have been reported the oligomerisation of butadiene [1], and the formation of cyclic olefins or aromatic compounds from acetylenes [2] The use of metal atoms in catalysis has now been extended to the hydrosilylation of isoprene Several transition-metal complexes, especially those of Group 8 metals, have proved to be effective catalysts for the addition of organosilicon hydrides to conjugated dienes Previous data on the hydrosilylation of isoprene using transition-metal catalysts are summarised in Table 1

<sup>\*</sup> For Part VI see ref 26

<sup>\*\*</sup> Dedicated to Professor H Normant on the occasion of his 72nd birthday on June 25th 1979

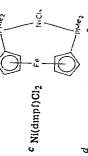
<sup>\*\*\*</sup> Author to whom correspondence should be addressed No reprints are available

I Present address Essochem Research Centre Machelen, Belgium

н
더
F
2
Ē.

HYDROSILYLATION OF ISOPRENE CATALYSED BY TRANSITION MFTAL COMPLEAFS

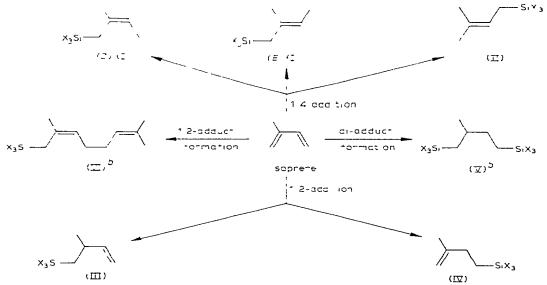
Catalyst	Catalyst concentration	Silane	Temp (°C)	Time	Yields of	d totuu	Yields of major products (°o) $a$		Ref
	(mol/mol silane)		) /		1,4 addn (I)	(II)	1,2 addn (III)/(IV)	(IV)/(V)	
[cr(co) <sub>6</sub> ]	'cataly tic'	HSiMen	30	control Anno	00	9			
[Co(acac) <sub>3</sub> ]/AIEt <sub>3</sub> <sup>d</sup>	$2 \times 10^{-2}$	IISI(OEt) <sub>3</sub>	20	6 () ()	00 71	<b>n</b> *			~ •
[Co <sub>2</sub> (CO) <sub>8</sub> ]	$15 \times 10^{-2}$	IISIMe(OSIMe3)2	20	12	31		0/ 1/6		L
[Rh <sub>2</sub> (OAc) <sub>4</sub> ] <sup>e</sup>	$2 \times 10^{-2}$	HSIEt <sub>3</sub>	20	ca 4		-45/	1/1.7		۰. ۲
[Rh(PPh <sub>3</sub> ) <sub>3</sub> Cl]	7 × 10 4	HSIMeCI <sub>2</sub>	130	15	10 K	5 5			20
[Rh(PPh <sub>3</sub> ) <sub>3</sub> Cl]	7 × 10 4	IISI(OEt) <sub>3</sub>	110	67	2.4 K	58			
[Rh(acac) <sub>3</sub> ]	$5 \times 10^{-2}$	HSIEt <sub>3</sub>	60	15	140			4 2	1,27
[Rh(acac) <sub>3</sub> ]	5 X 10-2	HSI(OEt) <sub>3</sub>	60	15	60 J				97
	10 <sup>1</sup> 04	HSIMeCl <sub>2</sub>	105	192		3.1			20 0
[Ni(acac) <sub>2</sub> ]/AlEt <sub>3</sub>	2 X 10 <sup>-2</sup>	HSI(OEt)3	20	5	- 10	8			x,
[Ni(acac) <sub>2</sub> ]/AlEt <sub>3</sub> <sup>a</sup>	2 X 10 <sup>-2</sup>	IISIEt <sub>3</sub>	20	1 -2	10				
NICI <sub>2</sub> /AIEt <sub>3</sub>	$2 \times 10^{-2}$	HSIEt <sub>3</sub>	20	. 9	50				
[Ni(CO) <sub>3</sub> (PPh <sub>3</sub> )]	4 X 10 <sup>-3</sup>	IISICI	130	. 4					<b></b> ,
[Ni(1,5 C <sub>8</sub> H <sub>12</sub> ) <sub>2</sub> ]	4 × 10 <sup>-3</sup>	HSI(OEt) <sub>3</sub>	150		5	36			6
[Ni(PPh <sub>3</sub> ) <sub>2</sub> Cl <sub>2</sub> ]	4 X 10 <sup>-3</sup>	HSIEt <sub>3</sub>	150	. 07	5				6
[Pd(PhCN)2Cl2]	4 X 10 <sup>-3</sup>	IISICI <sub>3</sub>	80		7 2 1	-		53	6 0
[Pd(PhCN) <sub>2</sub> Cl <sub>2</sub> ]	$4 \times 10^{-3}$	HSI(OEt)	100		1	ц			6
[Pd(PPh <sub>3</sub> ) <sub>4</sub> ]	10-3	IISICI <sub>3</sub>	110	<del>ی</del> د	, <u>8</u>			4	5 <u>-</u>
[Pd(PhCN) <sub>2</sub> Cl <sub>2</sub> ]/(PPh <sub>3</sub> )	$2 \times 10^{-3}$	HSIMeCl2	70	e	05. Å	-			10
[Pd(PhCN) <sub>2</sub> Cl <sub>2</sub> ]/(Ph <sub>3</sub> )	2 X 10 - 3	HSI(OEt) <sub>3</sub>	70	9	; c				11 27
$[Pd(PPh_3)_2CI_2]$	$4 \times 10^{-3}$	HSICI	80	. 4	100 4				11,27
$[Pd(PPh_3)_2 Cl_2]$	4 × 10 <sup>-3</sup>	HSI(OCt) 3	100	9		60			5
H <sub>2</sub> [PtCl <sub>6</sub> ]	4 X 10 -3	HSICI <sub>3</sub>	80	÷	95	1		Ľ	÷.
H <sub>2</sub> [PtCl <sub>6</sub> ]	3 × 10 <sup>-5</sup>	IISIMeCl <sub>2</sub>	165	17	1.5			c	- · ·
H <sub>2</sub> [PtCl <sub>6</sub> ]	4 X 10 -3	IISI(OEt) <sub>3</sub>	150	~	50	5			2
H <sub>2</sub> [PtCl <sub>6</sub> ]	4 X 10 <sup>-1</sup>	HSI(Lt)	150		80	06			
$[Pt(C_2H_4)(PPh_3)_2]$	•	HSIMeCl <sub>2</sub>	80		8	3	4 4	b r	6
[Pt(PPh <sub>3</sub> ) <sub>4</sub> ]	4 X 10 4	HSIMeCl <sub>2</sub>	15-82	25			is hi	101	1.5
								c c	=
<sup>4</sup> Products are shown in Scheme 1 and the yield given is with respect to the silanc $b$ No quantities given	eme 1 and the vic	old given is with respec	t to the silane	b No quantities	liven				



d acac = acetylacetonate <sup>e</sup> OAc = acetate  $f_1$  1 adducts, unknown isomer distribution #(z) isomers show n by nuclear Overhauser effect (NOF) h IV only V only  $\overline{V}$  1,4 adduct(s) unknown stereoisomer distribution  $\frac{1}{h}$  1,2 adducts, unknown isomer distribution Results and discussion

The activity of transition-metal atoms as catalysts for the hydrosilylation of isoprene was examined No attempts were made to isolate products other than those of hydrosilylation The yields of polymeric products were estimated by inspection. Addition of a monohydrosilane to isoprene can, in principle, afford a wide variety of products (Scheme 1) It is evident that the hydrosilylation of

SCHEME 1 POSSIBLE PRODUCTS OF THE HYDROSILYLATION OF ISOPRENE BY A MONOHYDROSIL WNE HSIX  $_{\rm 3}$ 



(I) 1-silvl-2-methyl-2-butene (II) 1-silvl-3-methyl-2-butene (III) 1-silyl-2-methyl-4-butene (IV) 4-silyl-2-methyl-1-butene (V) 1 4-disilyl-2-methylbutane (VI) 1-silyl-2 7-dimethyl-2 6-octadiene <sup>a</sup> Internal isomers are not shown <sup>b</sup> Other isomers are possible

soprene would enable a rigorous examination of both the regio- and stereoselectivity of catalysts using transition-metal atoms and would allow valuable comparisons to be made with the catalysis achieved using transition-metal complexes

The majority of hydrosilylation catalysts previously known either with isoprene as substrate, or with other olefins or dienes, have contained a Group 8 metal. It is clear from Table 2 that hydrosilylation catalysis using metal atoms of the first-row transition series occur only for Group 8 metals Nickel, in particular, exhibited remarkable catalytic activity giving high yields at temperatures below  $0^{\circ}$ C and with a short reaction time. Such reactivity is far greater than that observed with chloroplatinic acid [9], where comparable yields are only obtained after 3 h at 150°C.

Manganese is known to be less reactive as a metal vapour due to its rapid aggregation [16] to produce "massive" metal and would be expected to have poor catalytic activity. The low activities of chromium, vanadium, and titanium as hydrosilylation catalysts were thought initially to be due to their ability to form stable metal—arene complexes [16] under the conditions of the reaction. This, in fact, is not the case, since changing the solvent from toluene to

т	٦	в	L	F	2
---	---	---	---	---	---

RESULTS OF THE METAL V APOUR CATALYSIS EXPERIMENTS ON THE HYDROSILY EVITON OF ISOPRENE

Vietal	Amount of metal ecaporated <sup>a</sup> (mg)	Isoprene/ silane ratio <sup>b</sup>	Solvent	Гєтр (˘С)	I ume <sup>I</sup> (h)	¥њld <sup>(</sup> of I (??)	Amount of polymerisation <sup>g</sup>
NI	12	40 <sup>c</sup>	PhMe	110	8	0	Some
N1	14	53 <sup>d</sup>	PhMe	<b>~</b> 0		51	Some
Ni	14	36	PhMe	<0		79	None
Ni	28	36	PhMe	<0		98	None
Ni	61	36	$MCC_6H_{11}$	<0		100	None
Ni <sup>h</sup>	27	36	PhMc	<0		0	Considerable
Co	28	36	PhMe	0		13	None
Co	28	36	PhMe	110	6	28	Considerable
Fe	36	36	PhMe	<0		trace	None
Fe	36	36	PhMe	110	5	23	Conside rable
Mn	20	36	PhMe	<0		0 <sup>1</sup>	None
Cr	14	36	PhMe	<0		0	None
Cr	14	36	PhMe	110	6	0	Some
Cr	12	36	MeC <sub>6</sub> H <sub>11</sub>	<0		0	Considerable
Cr	35	36	None	<0		0	Considerable
Cr/Et <sub>2</sub> AICI <sup>1</sup>	16	36	PhMe	<0		0	Some
Cr/Et <sub>2</sub> AlC <sub>1</sub> <sup>t</sup>	16	36	PhMe	110	6	0	Considerable
v	37	36	PhMe	<0		trace	Considerable
v	31	36	MeC <sub>6</sub> H <sub>11</sub>	<0		0	Considerable
V/Et <sub>2</sub> AICI <sup>2</sup>	33	36	PhMe	<0		trace <sup>J</sup>	None
Ti	24	36	PhMe	<0		trace J	None
T1	15	36	MeC <sub>6</sub> H <sub>11</sub>	<0		0	Some
Ti/Eta AlCi '	23	36	PhMe	<0		0	None
T <sub>1</sub> /Et <sub>2</sub> AICI <sup>1</sup>	23	36	PhMe	110	6	trace	Considerable

<sup>a</sup> Catalyst concentration ranged from  $1-5 \times 10^{-2}$  mol/mol silane <sup>b</sup> HSi(OLt)<sub>3</sub> unless stated otherwise <sup>c</sup> HSiEt<sub>3</sub> <sup>d</sup> HSiMe(OSiMe<sub>3</sub>)<sub>2</sub> <sup>e</sup> Determined by quantitative GLC with respect to silane <sup>f</sup> Reflux time after removal from the reaction vessel <sup>f</sup> Not characterised qualitative value given <sup>h</sup> Ni and PhMe co-condensed at -196°C to form a slurzy silane/isoprene mixture added at ca -30°C <sup>f</sup> 0.5 mmol co catalyst added. 0.1 V Et<sub>2</sub> AlCl in PhMe (5 cm<sup>3</sup>) <sup>J</sup> No change after 6 h reflux

methylcyclohexane only produced an increased quantity of polymeric material

It has been shown [1] that co-condensation of atoms of V, Cr, Mn, Fe, Co, or Ni with butadiene in benzene catalysed oligomerisation Addition of co-catalysts, such as alkylaluminium halides, gave increased yields, mainly of the cyclic trimers. In contrast, the co-condensation of Cr, Ti, or V atoms with isoprene, silane, toluene, and a solution of diethylaluminium chloride in toluene, produced no hydrosilylated products.

Some, but not all, of the transition-metal catalysts used previously are very sensitive to a change in the nature of the silane (Table 1) In hydrosilylation the reactivity of the silane is dependent upon the nature of the unsaturated substrate and the catalyst employed. The catalysis of nickel metal atoms also exhibited a wide range of activity dependent upon the silane used, but generally followed the sequence:

# $HSi(OEt)_3 > HSiMe(OSiMe_3)_2 >> HSiEt_3$

The electronegativity of the substituents and hence the polarity of the Si-H bond is thought to be important since oxidative addition of silane is commonly

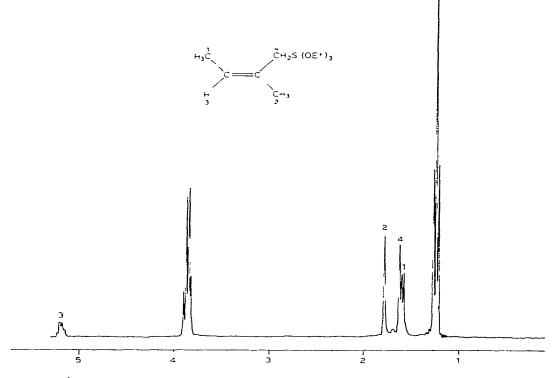


Fig 1 The <sup>1</sup>H NMR spectrum (300 MHz) of (/)-1-triethoxysilyl-2-methyl-2-butene

held to be a key step in the catalytic pathway The increase in the rate of the reaction with decrease of electron density in the Si—H bond has been observed for many catalytic systems

No attempts were made to optimise the conditions for the metal atom catalysis experiments and hence the concentration of the derived catalyst should be regarded as an upper limit. The concentrations of the metal atom derived catalysts used are comparable with those reported for other transition-metal catalysts (Table 1)

The metal atom catalysed hydrosilylation of isoprene with triethoxysilane, using Ni, Co, or Fe atoms, gave the same 1,4-addition adduct with no other detectable products The <sup>1</sup>H NMR spectrum at 60 MHz indicated that the product was 1-triethoxysilyl-2-methyl-2-butene (I, X = OEt) It was not possible to elucidate the geometry of the olefin from the 60 MHz spectrum. GLC analysis gave a single peak, implying that only one geometric isomer had been formed. However, the <sup>1</sup>H NMR spectrum at 300 MHz shows signals due to the protons numbered 1–4 (Fig 1).

The chemical shifts,  $\delta$ , and spin—lattice relaxation times,  $T_1$ , are listed in Table 3. Irradiation of proton 3 produced an 8% enhancement of methyl group 2 (nuclear Overhauser effect). Calculation of the enhancement expected for the two geometric isomers gave maximum values of 13% for the (Z)-isomer, and 3% for the (E)-isomer. These values led to the assignment of the 1,4-addition product as (Z)-1-triethoxysilyl-2-methyl-2-butene (I, X = OEt) The (Z)-isomer was

Assign	ment <sup>a</sup>	δ (ppm)	I 1 (s)	
1	CH3	1 600	2 59	
2	CH <sub>3</sub>	1 791	1 87	
3	н	5 196	3 61	
4	CH <sub>2</sub>	1 631	2 04	

TABLE 3 CHEMICAL SHIFTS  $\delta$  AND SPIN—LATTICF RILANATION TIMES  $I_1$  for (/)-1-TRII THONS-SILVL-2-METHYL-2-BUTLNE

<sup>a</sup> For numbering see Fig 1

also prepared by an independent chemical route (Z)-1-Tirchlorosily l-2-methy l-2-butene (I, X = Cl), obtained by the hydrosilylation of isoprene with trichlorosilane [9], was refluxed for 48 h with a large excess of triethyl orthoformate The physical and chemical properties of the 1,4-adduct formed from the catalytic experiments and the product prepared independently from the butene (I X = Cl) were identical in every respect.

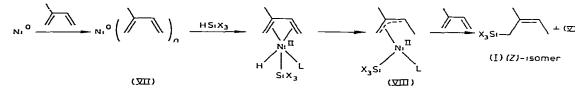
Previous catalysts have rarely achieved a comparable degree of regio- and stereo-selectivity. This selectivity is particularly unexpected for the catalysts derived from Co and Fe atoms, since the hydrosilylation of isoprene with these metals invariably produced mixtures previously [4,5]

#### Mechanism

Metals, either finely divided [17] or supported [18] on carbon or alumina have been used as catalysts for the hydrosilylation of dienes or olefins To ensure that the results obtained were not simply the consequence of a finely divided metal acting as a catalyst, a reactive Ni/PhMe slurry was prepared [19] by co-condensing nickel vapour and toluene at  $-196^{\circ}$ C. The silane/isoprene mixture was then added to a slurry at ca  $-30^{\circ}$ C No hydrosilylation products were detected from this mixture This suggests that the metal does not participate as activated massive metal, but as atoms, small clusters, or complexes derived therefrom.

A possible mechanism for the catalytic hydrosilylation of isoprene using catalysts derived directly from metal atoms is shown in Scheme 2 for Ni atoms

SCHEME 2 PROPOSED MECHANISM FOR THE HYDROSILANONE OF ISOPRENE BY CATALYSTS DERIVED FROM  $N_1$  VAPOUR (L = ALL OTHER LIGANDS CO-ORDINATED TO  $N_1$ )



The mechanism is very similar to that proposed for the hydrosilylation of 1,3dienes using Ziegler-type catalysts such as  $[M(acac)_n]$ -AlEt<sub>3</sub> [4] (M = Cr, Mn, Fe, Co, or Ni). In view of our current findings, the hydrosilylation of isoprene with triethoxysilane using a  $[Ni(acac)_2]$ -AlEt<sub>3</sub> Ziegler system was reinvestigated The product previously reported has now also been shown to be the (Z)-isomer (I. X = OEt)

The proposed mechanism involves oxidative addition of the silane to a nickel(0) species (VII), followed by the subsequent formation of a  $\pi$ -allyl intermediate (VIII) The fact that only one isomer is finally produced suggests that the insertion of isoprene into the Ni—H bond is extremely regioselective Such insertions are well-known for metal hydrides [20–22] and are very specific. The  $\pi$ -allyl intermediate VIII then affords the (Z)-isomer (I, X = OEt) upon reductive elimination Similar mechanisms have been proposed for the hydrosilylation of isoprene using other transition-metal catalysts [7,9,11,26] It seems unlikely that the solvent plays a major role in the mechanistic pathway, since change in the solvent (from toluene to methylcyclohexane) had little effect on the yield, rate, or product formed

It appears that the extraordinally mild reaction conditions inevitably used in metal atom catalysis may encourage the formation of the kinetic product, in those cases where more than one product may be formed. Hence the high degree of specificity found there may have some generality

# Experimental

TABLE 4

#### General procedures

All experiments were carried out under argon or in vacuo, using freshly distilled, dry, degassed solvents

<sup>1</sup>H NMR spectra were recorded on a Varian T60 spectrometer IR spectra were obtained with a Perkin—Elmer 457 grating spectrometer as thin films Quantitative GLC measurements were carried out using a Pye-Unicam model 104 (katharometer detector) gas chromatograph, using a 6 ft column of 5% SE30 on 100—120 mesh Chromasorb at 150°C.

Isoprene was purchased from Koch-Light Ltd, and was dried over molecular sieves and distilled in an inert atmosphere prior to use Triethyl- [23], trieth-oxy- [24], and bis(trimethylsiloxy)methyl- [6] silanes were prepared by standard methods Metal samples were used as supplied titanium rod (125 mm in

Silane	Amount of silane (cm <sup>3</sup> mmol)		ount of isoprene <sup>3</sup> mmol)	Volume of solvent <sup>a</sup> (cm <sup>3</sup> )	Metal vapours used <sup>e</sup>
HS1Et <sub>3</sub>	4 25	10,	100	6	N1
HS1Me(OS1Me3)2	4,15	8	80	8	Nı
HS1(OEt)3	4 22	8,	80	8	Ni Co Fe Mn Cr, V, or Ti
HS1(OEt)3	4 22	8,	80	8	N1 C
HSI(OEt)3	4 22	8	80	None	Cr
HSI(OEt)3	4 22	8	80	8 <sup>b</sup>	Ni, Cr V or Ti
HS1(OEt)3	4 22	8	80	8 <sup>d</sup>	Cr V or Ti

DETAILS OF ISOPRENE HYDROSILYLATION CATALYSIS EXPERIMENTS

<sup>a</sup> Normally toluene <sup>b</sup>  $MeC_{6}H_{11}$  <sup>c</sup> N<sub>1</sub> and PhMe co-condensed at --196°C to form a slurry silane/isoprene mixture added to the slurry at --30°C <sup>d</sup> Co-catalyst added 0 1 M Et<sub>2</sub> AlCl in PhMe (5 cm<sup>3</sup>, 0 5 mmol co-catalyst) <sup>e</sup> 0 2--07 mmol vaponsed see Table 2 for the exact amount of metal vaponsed in each case

Metul	Quantity evaporated <sup>a</sup> (mg)	Power rating <sup>b</sup> (%)	High tension voltage (KV)	Fmission current (m \)	V apons ition time (min)
Nı	27	270	30	90	20
60	28	52	13	40	15
Fe	36	70	14	50	15
Mn	20	30	12	25	10
Cr	12	51	17	30	15
v	31	225	30	75	30
Тı	23	175	25	70	30

SAMPLE POWER RAFINGS USED FOR METAL VAPORISATION IN THE CATALYSIS FALLS IN THE MUNTS

<sup>a</sup> Amount evaporated is not only dependent upon the power rating but inter alia also on how accurately the electron beam is focussed the degree of thermal contact between metal sample and copper hearth and the pressure in the reaction vessel during co-condensation b Equal to emission current  $\vee$  high tension voltage

diameter, Alpha Products). vanadium rod (12 5 mm in diameter, Metals Research Ltd.), chromium granules (Balzers Ltd.), manganese granules (B D H Ltd.), iron rod (12.5 mm in diameter, soft steel), cobalt granules (Hopkins and Williams Ltd.), and nickel rod (12 5 mm in diameter, Metals Research Ltd.).

The metal atom catalysis experiments were carried out using a G V Planai VSP 101 metal vapour synthesiser with an EBSI electron beam source (a commercial model based upon an apparatus described elsewhere [25])

Typically, a first-row transition metal was vaporised and co-condensed with a silane/isoprene/solvent solution over a period of 20—30 min at  $-196^{\circ}$ C The quantities of each reagent used for these experiments are listed in Table 4 and power ratings required for suitable rates of evaporation of the different transition metals are shown in Table 5. In some cases [Et<sub>2</sub>AlCl]<sub>2</sub> in toluene was also added, as a co-catalyst. In the instances where a co-catalyst was used, the two solutions were introduced into the reaction vessel simultaneously via different inlet tubes, in order to avoid side-reactions due to pre-mixing The co-condensate, which was usually coloured, was allowed to warm to ca  $-30^{\circ}$ C and was then siphoned off anaerobically into a graduated Schlenk tube An aliquot was removed and the yield and distribution of hydrosilylated products determined by quantitative GLC.

In those cases where very little or no hydrosilylation had occurred, the mixture was refluxed for ca. 6 h. Another aliquot was removed and quantitative GLC performed once again. The particular conditions for each experiment and the yields of hydrosilylated products are given in Table 2 The viscosity of the co-condensate upon melting and the design of the reaction vessel did not allow for complete recovery of the reaction mixture. Losses are estimated to be ca 10-20% of the total volume added The yields have therefore been determined from the volume of co-reactants added during the condensation, rather than from the volume of the solution recovered at the end of the experiment.

# Hydrosilylation of isoprene catalysed by nickel atoms

A weighed sample of nickel rod was placed on the copper hearth of the elec-

I ABLE 5

tion beam furnace The reaction vessel was evacuated and rotated whilst being cooled to  $-196^{\circ}$ C. The election beam gun was activated and suitably adjusted until evaporation of nickel metal was observed A solution of isoprene (4 cm<sup>3</sup>, 40 mmol), triethoxysilane (2 cm<sup>3</sup>, 11 mmol), and methylcyclohexane (4 cm<sup>3</sup>) was co-condensed with the metal vapour over a period of 30 min. The matrix was allowed to melt, waim to ca  $-30^{\circ}$ C, and be collected. The amount of nickel evaporated was calculated from the weight loss of the electron beam furnace. At ca  $-5^{\circ}$ C an exothermic reaction occurred GLC analysis indicated that the reaction had proceeded quantitatively. After removal of volatile materials under reduced pressure at room temperature, distillation gathe hydrosilylation product as a colouiless liquid, b p. 94–95° C/15 mmHg. The product was identified as (Z)-1-triethoxysilyl-2-methyl-2-butene (I, X = OEt, From its <sup>1</sup>H NMR spectrum at 60 and 300 MHz

#### Acknowledgment

We thank Dr F. Heatly for the 300 MHz <sup>1</sup>H spectra and Dr J.A Connor 1 arranging that these be run at the University of Manchester, S R C for student ships (to AJC and JJM) and in association with Dow Corning Ltd, for a CASE award (to RKM), and for purchasing the MVS apparatus

#### References

- I V M Akhmedov M T Anthony M L H Green and D Young J Chem Soc Dalton Trans (1975) 1412
- 2 L H Simons and J J Lagowski Abstr 8th International Conference on Organometallic Chemistry 1977 p 203
- 3 M S Wrighton and M A Schroeder J Amer Chem Soc, 96 (1974) 6235
- 4 MF Lappert TA Nile and S Takahashi J Organometal Chem 72 (1974) 425
- 5 A J Cornish M F Lappert and T A Nile J Organometal Chem 136 (1977) 73
- 6 T A Nile Ph D Thesis University of Sussev 1974
- 7 I Ojima and M Kumagai J Organometal Chem 134 (1977) C6
- 8 Y Kiso M Kumada K Tamao and M Umeno J Organometal Chem 50 (1973) 297
- 9 V Valsarova J Schraml and J Hetflejs Collect Czech Chem Commun 43 (1978) 265 V Valsarova M Capka and J Hetflejs Synth Inorg Metal-Org Chem 2 (1972) 289
- 10 J Tsun M Hara and K Ohno Tetrahedron 30 (1974) 2143
- 11 I Ojima J Organometal Chem 134 (1977) C1
- 12 I Shuhara WF Hosbyns and HW Post J Org Chem 26 (1961) 4000
- 13 K Yamamoto, T Hayashi and M Kumada J Organometal Chem 28 (1971) C37
- 14 W Fink Helv Chim Acta 54 (1971) 1304
- 15 E P Kundig, M Moskovitz and G A Ozin, Angew Chem Int Ed Eng 14 (1975) 292
- 16 PL Timms and TW. Turney Adv Organometal Chem 15 (1977) 53
- 17 M Hara, K Ohno and J Tsuji Chem Commun (1971) 247
- 18 A D Petrov V A Ponomarenko B A Sokolov and G V Odabashzan Izv Akad Nauk S S S R Otdel Khim Nauk (1957) 1206 Chem Abstr, 52 (1958) 6160a
- 19 KJ Klabunde HF Efner TO Murdock and R. Ropple J Amer Chem Soc 98 (1976) 1021
- 20 C A Tolman J Amer Chem Soc 92 (1970) 6785
- 21 J A Bertrand H B Jonassen and D W Moore Inorg Chem 2 (1963) 601
- 22 M A Cairns J F Nixon and B Wilkins J Chem Soc Chem Commun (1973) 86
- 23 F C. Whitmore, E W Pietrusza and L H Sommer J Amer Chem Soc 69 (1947) 2108
- 24 M R Harrison Ph D Thesis University of Sussex 1970
- 25 M T Anthony M L H Green and D Young J Chem Soc Dalton Trans (1975) 1419
- 26 A J Cornish, M F Lappert G L Filatovs and T A Nile, J Organometal. Chem 172 (1979) 153
- 27 I Ojima and M Kumagai J Organometal Chem 157 (1978) 359